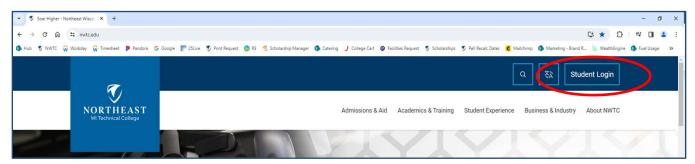
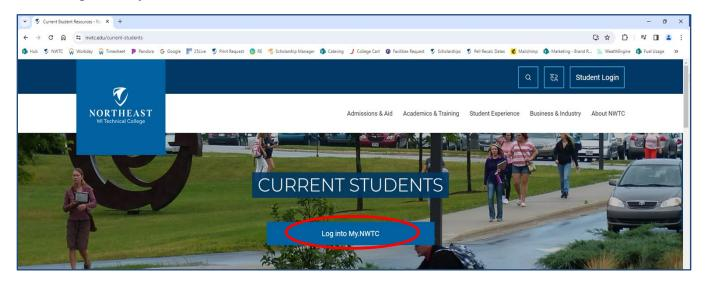
APPLYING FOR NWTC FOUNDATION SCHOLARSHIPS

On the nwtc.edu homepage, click on "Student Login."

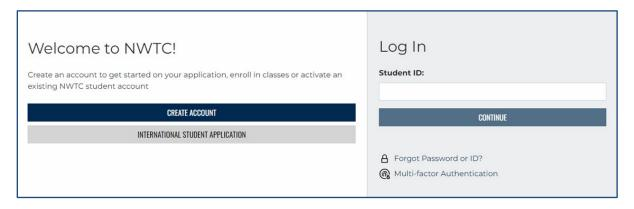


Click "Log into My.NWTC."

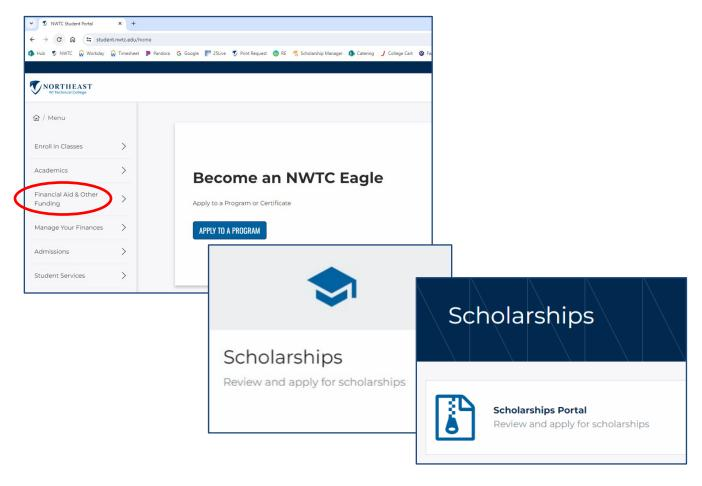


Enter your student ID and password.

■ If you do not have a user ID or My.NWTC account, click on the "Create Account" button. Complete the information required to get an account/student ID instantly.

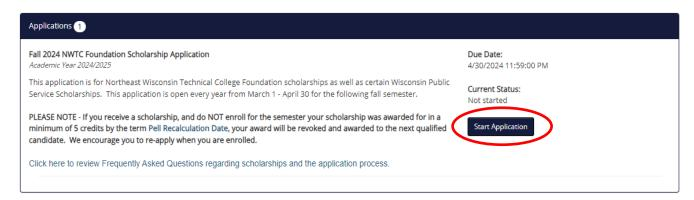


Click on "Financial Aid & Other Funding," then "Scholarships," then "Scholarship Portal."



Click on "Start Application" for the correct semester you are applying for.

Previous applications will show here if you have applied for scholarships in the past. You need to complete a new application every semester you apply.





QUESTIONS?

Contact foundation@nwtc.edu or (920) 498-5426